

Needle Valves

BelGAS Standard Needle Valves offer four choices in 316 stainless steel as well as one piece forged carbon plated steel; soft seat and hard seat, angle and globe styles. The Mini Valve offers 2 choices in 316 stainless steel and bar stock plated carbon steel; soft seat and hard seat globe style, T-bar and thumb wheel operation.

These valves are suited for instrumentation, process plant use, oil and gas production and general applications where isolation and positive shutoff is a requirement.

For applications requiring a positive shutoff, the soft seat style with Delrin® seat insert offers a bubble tight seat for leak free operation. For corrosives and caustic applications, the hard seat style offers a metal to metal sealing force to clear obstructions and corrosion.

All valves are deigned to the following standards;

ANSI B31.1.0 - Power Piping

ANSI B11.20 - Fuel Gas Piping

ANSI B31.3 - Chemical Plant Petroleum Refinery Piping ASME Section VII-DIV1 - Boiler & Pressure Vessel Code


Thread & Dimensional codes include;

ANSI B2.1 - Pipe Threads

ANSI B1.1 - Straight Threads

ASME B16.10







Flow Coefficient (C_v)

Method of Calculating Flow: The flow coefficient " C_v " of a valve is the flow rate of water (gallons/minute) through a fully opened valve, with a pressure drop of 1 psi across the valve.

To find the flow of liquid through a valve from the flow coefficient (C_v) , use the following formula:

$$Q_L = C \sqrt{\frac{\Delta P}{G}}$$

 Q_1 = flow rate of liquid (gal/min.)

 ΔP = differential pressure across the valve (psi)

G = specific gravity of liquid (for water, G = 1)

To find the flow of gas through a valve, use the following formula:

$$Qg = 61C_v \sqrt{\frac{P_2 \Delta P}{g}} \left\{ \frac{\Delta P}{P_2} \text{ less than 1.0} \right\}$$

Qg = flow rate of gas (CFH at STP)

 P_2 = outlet pressure (psi)

g = specific gravity of gas; g air = 1.0000

 ΔP = differential pressure across the valve (psi)

IMPORTANT: Flow coefficients are dependent on both the size of the valve and the valve pattern itself. Marsh " C_v " factors give flow information for all sizes and patterns so that the designer is able to provide sufficient flow within the system.

BelGAS Metal-to-Metal Seat Needle Valves

These 316 stainless steel valves are ideally suited for applications when caustic and corrosive material are being used. Pressure ratings to 10,000 psi (70,000 kPa).

- "T" bar handle
- Teflon* packing
- Roll-formed stem threads
- Precision-machined stem
- Bonnet locking pin prevents accidental removal
- Below stem thread packing gland
- Hardened and ground self centering, non-rotating tip
- Metal-to-Metal seat
- Pressure rating, 10,000 psi (70,000 kPa)



Specifications and Description

Body and Bonnet Material	ASTM A182F 316 stainless steel or ASTM A105 forged single piece steel, plated
Stem Material	316 Stainless Steel
	10,000 PSI (70,000 kPa) @ 100°F [38°C]
Pressure/ Temperature	4000 PSI (28,000 kPa) @ 500°F [260°C]
	Optional Graphite Packing (HT) 10,000 PSI (70,000 kPa) @ 400°F [204°C]
Rating	Alloy Steel 1500 PSI (10,400 kPa) @ 850°F [460°C]
	316 Stainless Steel 1500 PSI (10,400 kPa) @ 1000°F [538°C]
Packing	Two piece molded Teflon* (PTFE).
Seat	Metal-to-Metal
Handle	"T" bar; 316 Stainless Steel or ASTM A108 Alloy Steel
Connection	National Pipe Thread, meeting specifications of ANSI B2.1
Finish	Stainless Steel is Passivated. Alloy Steel has a clear Zinc Dichromate finish.
	red trademark of DuPont. nanufactured of 316 SS.

D-44	Size NPT	Part N		
Pattern	Size NPI	316 SST	Carbon	C,
	1/8	VHS-FFG-18	VHC-FFG-18	0.40
	1/4	VHS-FFG-14	VHC-FFG-14	0.40
550	3/8	VHS-FFG-38	VHC-FFG-38	0.90
FFG	1/2	VHS-FFG-12	VHC-FFG-12	1.10
	3/4	VHS-FFG-34	VHC-FFG-34	2.30
	1	VHS-FFG-01	VHC-FFG-01	3.50
	1/4	VHS-MFG-14	VHC-MFG-14	0.40
MFG	1/2	VHS-MFG-12	VHC-MFG-12	1.20
	3/4 x 1/2	VHS-MFG-3412	VHC-MFG-3412	1.90
	1/8	VHS-FFA-18	VHC-FFA-18	0.70
	1/4	VHS-FFA-14	VHC-FFA-14	0.80
FFA	3/8	VHS-FFA-38	VHC-FFA-38	1.60
FFA	1/2	VHS-FFA-12	VHC-FFA-12	2.20
	3/4	VHS-FFA-34	VHC-FFA-34	2.20
	1	VHS-FFA-01	VHC-FFA-01	2.20
MFA	1/4	VHS-MFA-14	VHC-MFA-14	0.60
IVIFA	1/2	VHS-MFA-12	VHC-MFA-12	1.50

Option	Suffix
Graphite Packing - High Temp.	Н
NACE**	N
Panel Mount	Р

2 belgas.net

BelGAS Soft-Seat Needle Valves

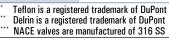
For applications where bubble-tight shutoff of liquids or gases are required. Pressure rating to 6,000 psi (42,000 kPa). These valves are designed with a replaceable Delrin" soft seat.

- "T" bar handle
- Teflon* packing
- Roll-formed stem threads
- Precision-machined stem
- Bonnet locking pin prevents accidental removal
- Below stem thread packing gland
- Hardened and ground self-centering, non-rotating tip
- Soft-Seat
- Bubble-tight shutoff of liquids or gases to 6,000 psi (42,000 kPa)



Body and Bonnet Material	ASTM A182F 316 Stainless Steel or ASTM A105 forged single piece steel, plated.
Stem Material	316 Stainless Steel
	6000 PSI (42,000 kPa) @ 100°F [38°C]
Pressure/ Temperature	4000 PSI (28,000 kPa) @ 500°F [260°C]
	Optional Graphite Packing (HT) 6000 PSI (42,000 kPa) @ 400°F [204°C]
Rating	Alloy Steel 1500 PSI (10,400 kPa) @ 850°F [460°C]
	316 Stainless Steel 1500 PSI (10,400 kPa) @ 1000°F [538°C]
Packing	Two piece molded Teflon* (PTFE)
Seat	Delrin** Soft-Seat.
Handle	"T" bar; 316 Stainless Steel or ASTM A108 Alloy Steel
Connection	National Pipe Thread, meeting specifications of ANSI B2.1
Finish	Stainless Steel is Passivated. Alloy Steel has a clear Zinc Dichromate finish
Stem Retaining Method	All valves feature integral back-seated stem for preventing accidental removal
Assembly	Bonnet is threaded into body and pinned into place
Taller is a mariate	and the demands of DaDont







Pattern	Ci NDT	Part N	•	
Pattern	Size NPT	316 SST	Carbon	C,
	1/4	VSS-FFG-14	VSC-FFG-14	0.60
FFG	1/2	VSS-FFG-12	VSC-FFG-12	0.70
rru	3/4	VSS-FFG-34	VSC-FFG-34	2.35
	1	VSS-FFG-01	VSC-FFG-01	2.00
	1/4	VSS-MFG-14	VSC-MFG-14	0.60
MFG	1/2	VSS-MFG-12	VSC-MFG-12	0.70
	1/4 x 1/2	VSS-MFG-1412	VSC-MFG-1412	0.80
MFA	1/4	_	VSC-MFA-14	0.70
IVIFA	1/2	_	VSC-MFA-12	0.70

Option	Suffix
Graphite Packing - High Temp.	Н
NACE***	N
Panel Mount	Р

Needle Valves Patterns and Dimensions

Metal-to-Metal - 316 Stainless Steel or Alloy

FFG and MFG Double Female and Male/Female Globe Pattern

Dimension		Nominal Sizes (inches [mm])				
Dimension	1/8	1/4	3/8	1/2	3/4	1
Α	3.39 [86.0]	3.39 [86.0]	3.46 [88.0]	3.62 [92.0]	3.66 [93.0]	4.41 [112.0]
В		1.18 [30.0]		1.26 [32.0]	1.26 [32.0]	1.69 [43.0]
CF	2.36 [60.0]	2.36 [60.0]	2.68 [68.0]	2.68 [68.0]	2.68 [68.0]	3.15 [80.0]
CM		2.99 [76.0]		3.50 [89.0]	3.50 [89.0]	4.13 [105.0]
E	1.12 [28.5]	1.12 [28.5]	1.26 [32.0]	1.50 [38.0]	1.57 [40.0]	1.77 [45.0]
Orifice	0.17 [4.2]	0.17 [4.2]	0.25 [6.4]	0.28 [7.0]	0.35 [9.0]	0.47 [12.0]

FFA and MFA Double Female and Male/Female Angle Pattern

Dimension	Nominal Sizes			Nominal Sizes (inches [mm])				
Dimension	1/8	1/4	3/8	1/2	3/4	1		
Α	3.39 [86.0]	3.39 [86.0]	3.39 [86.0]	3.62 [92.0]	3.62 [92.0]	4.41 [112.0]		
С	1.65 [42.0]	1.65 [42.0]	1.65 [42.0]	1.97 [50.0]	1.97 [50.0]	2.36 [60.0]		
E	1.10 [28.0]	1.10 [28.0]	1.10 [28.0]	1.26 [32.0]	1.42 [36.0]	1.81 [46.0]		
F	1.65 [42.0]	1.65 [42.0]	1.65 [42.0]	1.97 [50.0]	1.97 [50.0]	2.36 [60.0]		
Orifice	0.17 [4.2]	0.17 [4.2]	0.25 [6.4]	0.28 [7.0]	0.35 [9.0]	0.47 [12.0]		

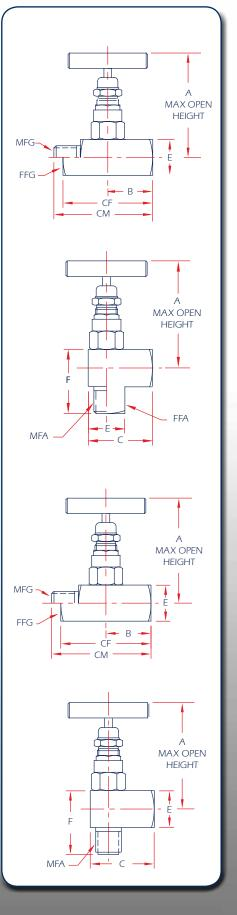
Soft-Seat - 316 Stainless Steel or Alloy

FFG and MFG Double Female and Male/Female Globe Pattern

Dimension	Nominal Sizes (inches [mm])				
Dimension	1/4	1/2	1/4 x 1/2	1	
Α	3.39 [86.0]	3.62 [92.0]	3.62 [92.0]	4.41 [112.0]	
В	1.18 [30.0]	1.26 [32.0]		1.26 [32.0]	
CF	2.36 [60.0]	2.68 [68.0]		3.15 [80.0]	
CM	2.99 [76.0]	3.50 [89.0]	3.50 [89.0]		
E	1.12 [28.5]	1.26 [32.0]	1.50 [38.0]	1.77 [45.0]	
Orifice	0.17 [4.2]	0.28 [7.0]	0.28 [7.0]	0.47 [12.0]	

MFA Male/Female Angle Pattern


Dimension	Nominal Sizes (inches [mm])		
	1/4	1/2	
А	3.39 [86.0]	3.62 [92.0]	
C	1.65 [42.0]	1.97 [50.0]	
E	1.10 [28.0]	1.26 [32.0]	
F	1.65 [42.0]	1.97 [50.0]	
Orifice	0.17 [4.2]	0.28 [7.0]	



BeIGAS Block/Bleed Needle Valves

Ideally used to isolate gauge legs and gauge reading, allow sampling to take place without loss of material and provide extra pressure ports with isolation capabilities and can be used only when needed.

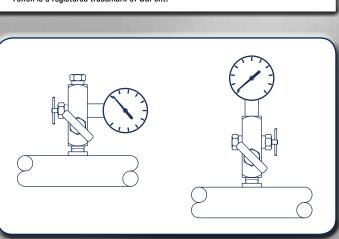
- "T" Bar Handle
- Teflon' Packing
- Roll-Formed Stem Threads
- Precision-Machined Stem
- · Below Stem Thread Packing Gland
- Hardened and Ground 316 Stainless Steel, Self-Centering, Non-Rotating Tip
- Carbon Steel or 316 SST Port Plug
- Pressure Rating, 10,000 PSI (70,000 kPa)



Specifications and Description

Body and Bonnet Material	ASTM A182F 316 Stainless Steel or ASTM A105 forged single piece steel, plated
Stem Material	316 Stainless Steel
	10,000 PSI (70,000 kPa) @ 100°F [38°C]
Pressure/ Temperature	4000 PSI (28,000 kPa) @ 500°F [260°C]
	Optional Graphite Packing (HT) 10,000 PSI (70,000 kPa) @ 400°F [204°C]
Rating	Alloy Steel 1500 PSI (10,400 kPa) @ 850°F [460°C]
	316 Stainless Steel 1500 PSI (10,400 kPa) @ 1000°F [538°C]
Packing	Two piece molded Teflon* (PTFE)
Seat	Metal-to-Metal
Handle	"T" Bar; 316 Stainless Steel or ASTM A108 Alloy Steel
Connection	National Pipe Thread, meeting specifications of ANSI B2.1
Finish	Stainless Steel is Passivated. Alloy Steel has a clear Zinc Dichromate finish
Stem Retaining Method	All valves feature integral back-seated stem for preventing accidental removal
Assembly	Bonnet is threaded into body and pinned into place.
	1. I (D.D.,

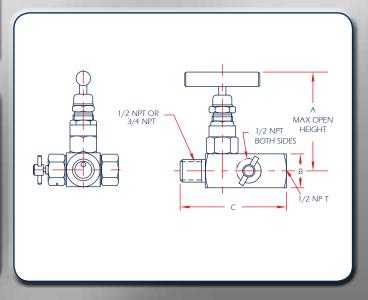
 Teflon is a registered trademark of DuPont 	i.
--	----



Pattern	Size NPT	Part N		
		316 SST	Carbon	C,
Block/Bleed	1/2 x 1/2	BHS-MFG-12	BHC-MFG-12	0.40
	3/4 x 1/2	BHS-MFG-3412	BHC-MFG-3412	0.40

Option	Suffix
Graphite Packing - High Temp.	Н

Dimension	Nominal Size (inches [mm])		
	1/2	3/4 x 1/2	
Α	3.54 [90.0]	3.54 [90.0]	
В	1.50 [38.0]	1.50 [38.0]	
C	3.74 [95.0]	3.74 [95.0]	
Orifice	0.28 [7.0]	0.28 [7.0]	



belgas.net !

BelGAS Miniature Needle Valves

Miniature size for applications where space is limited. Ideal for test stand and general equipment.

- "T" Bar Handle or Thumb Wheel
- Roll-Formed Stem Threads
- Precision-Machined Stem
- Teflon Packing
- Bonnet Locking Pin Prevents Accidental Removal
- Metal-to-Metal and Soft Seat
- Pressure Rating, 6,000 PSI (42,000 kPa)

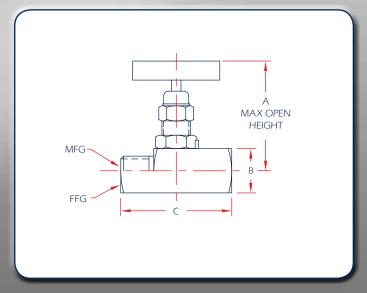


Specifications and Description


Body and Bonnet Material	ASTM A479 316 Stainless Steel or ASTM A108 Barstock Steel, Plated	
Stem Material	316 Stainless Steel	
Otelli Materiai	O TO OTAIIIIESS OTEEI	
Bonnet Cap (Protective Cover)	Low Density Polyethylene, Red	
Pressure/ Temperature	6000 PSI (42,000 kPa) @ 100°F [38°C]	
Rating	4000 PSI (28,000 kPa) @ 500°F [260°C]	
Packing	Molded Teflon* (PTFE)	
Seat	Metal-to-Metal and Delrin** Soft-Seat	
Handle	"T" Bar; 316 Stainless Steel / ASTM A108 Alloy Steel / Aluminum Anodized Thumb Wheel	
Connection	National Pipe Thread, meeting specifications of ANSI B2.1	
Finish	Stainless Steel is Passivated. Alloy Steel has a clear Zinc Dichromate finish	
Stem Retaining Method	All valves feature integral back-seated stem for preventing accidental removal	
Assembly	Bonnet is threaded into body and pinned into place	
 Teflon is a registered trademark of DuPont. Delrin is a registered trademark of DuPont. 		

Pattern	Size NPT	Part Number		Cart	
		316 SST	Carbon	Seat	C,
FFG	1/8	MHS-FFG-18	MHC-FFG-18	Hard	0.25
	1/8	MHS-FFG-18W	MHC-FFG-18W	Hard	0.25
FFU	1/4	MHS-FFG-14	MHC-FFG-14	Hard	0.25
	1/4	MHS-FFG-14W	MHC-FFG-14W	Hard	0.25
	1/4	MHS-MFG-14	MHC-MFG-14	Hard	0.25
MEC	1/4	MHS-MFG-14W	MHC-MFG-14W	Hard	0.25
MFG	1/4	MSS-MFG-14	MSC-MFG-14	Soft	0.25
	1/4	MSS-MFG-14W	MSC-MFG-14W	Soft	0.25
Standard is T-bar — 'W' is thumb wheel					

Dimension	Nominal Size (inches [mm])		
	1/8	1/4	
Α	2.44 [62.0]	2.44 [62.0]	
В	0.87 [22.0]	0.87 [22.0]	
С	1.89 [48.0]	1.89 [48.0]	
Orifice	0.13 [3.2]	0.13 [3.2]	








belgas.net 7





BelGAS, the leader in pressure regulator design, offers the Oil, Gas and Pipeline Industry the same precision and reliability in flow control and pressure control that the control valve market has enjoyed for over 40 years. At BelGAS, we have raised the industry standard for quality, accuracy, and dependability. Even more important is that we provide this value to our customers at an economical price.

The BelGAS product offering includes pressure regulators for gas, air and propane service; explosion-proof I/P transducers for electro-pneumatic applications; process and test gauges for pressure measurement in general and severe service and a wide assortment of bimetal thermometers and thermowells for both high and low temperature indication.

Whether the requirements call for a high pressure flow condition, a low pressure relief application or the regulation of fuel or process gas in a system, BeIGAS can provide a dependable and cost effective solution.

belgas.net











































Valve **Actuator Mounting**

Portable Ventilators Fans & Blowers **Welding Fume Exhausters** Mist Coolers & Duct

Ball Valves and Actuators Spring Return Electric Actuators Resilient Seated Butterfly Valves High Performance Butterfly Valves

Pressure Gauges Thermometers Needle Valves and Diaphragm Seals

Precision Air Regulators Air, Gas, Steam & Water Regulators Vacuum and Backpressure Regulators I/P and E/P Transducers

Temperature Indicators Temperature Switches Capillary Bulb Type

Process Controllers Multi-Loop **Process Indicators with Switches**

Control Valves - Globe Type **Temperature Regulators Self Contained Temperature Controllers**

Electric Actuators Modulating Controllers Spring Return – SURE Mounting to your valves.

Ball Valves - 3-piece **Pneumatic Actuators Electric Actuators Specialty Valves**

Solenoid Valves Water - Air - Hot Water - Steam Pilot Valves

We stock electric actuators and can provide the mounting and testing to the valve of your



Mail: mountaincontrolsinc@gmail.com Web: www.mountaincontrols.com Phone: 801-487-8795

Salt Lake City, UT 84109

Fax: 801-487-8798