INDEX



1-4 Quick Selector

Marsh Gauge Selection Made easy!

5-8 Filters Regulators Lubricators

Miniature (M1) & Standard (M2) FRL's, Filters, Regulators, Filter-Regulators, Lubricators (5)

9-15 General Service Gauges

Marshalltown Value Series (9-11) General Service (12-15)

16-21 Severe Service Gauges

40mm & 50mm (16). 63mm Severe Service (17-18), 100mm Severe Service (19-20). 63mm & 100mm Brass Gauges (21)

22-32 Precision Service Gauges

100mm Stainless Steel [22], Quality Series 100mm Stainless Steel Internal [23], Quality Series 100mm Copper Alloy Internal [24], 'HW' 160mm Stainless Steel [25], 100mm Elite Stainless Steel [26], Quality [27-28], Test [29-30], Master Test Gauge [31], Inspector's Test [32]

33-36 Process Gauges

37-39 Diaphragm Gauges

Low Pressure [37-38], Vacuum Cleaner Test [39], Gas Pressure Test [39]

40-46 HVAC/R Gauges

Gas Test Gauge [40], Serviceman Test Gauge [41], Manifold "Reds" & "Blues" [42], Refrigeration Ammonia [43], Refrigeration [44], Contractor's HYAC [45], Heating System [46]

47-48 Special Application Gauges

Water Test (47), Paper Machine (48)

49 Parts & Accessories

50-52 Diaphragm Seals

Mini. Welded & Removable Diaphraom Seals

53-59 Temperature Instruments

Hot Water Thermometer [53], Bimetal Thermometers [54-55], Pocket Thermometers [56], Industrial Thermometers & Wells [57], Submarine Thermometer [58], Tridicators [59].

60-62 Thermowells

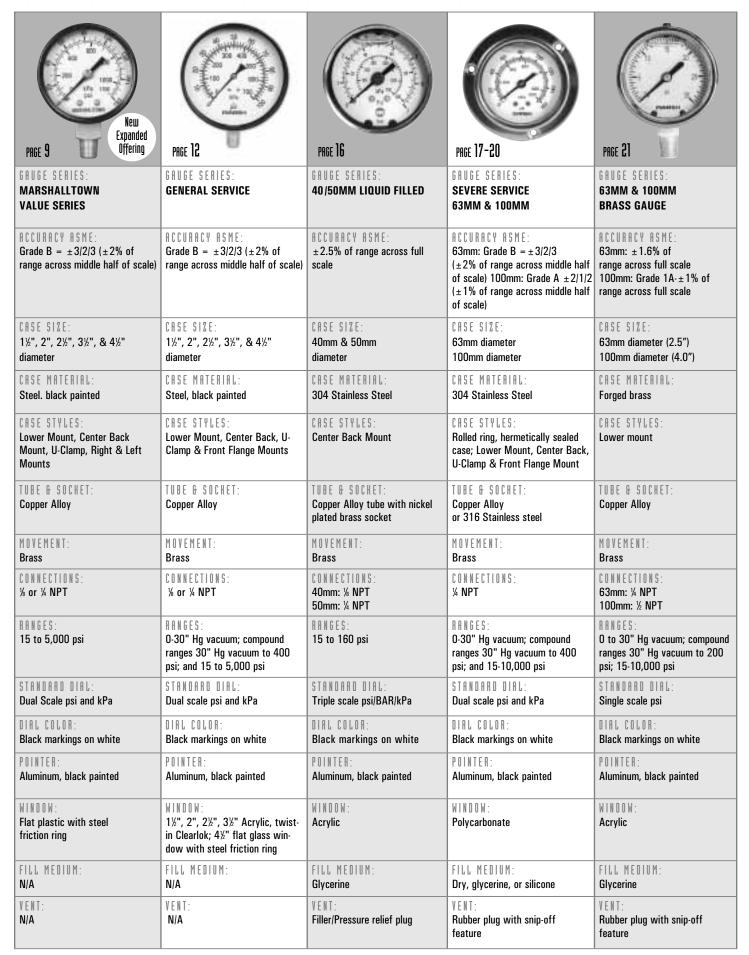
63 Digital Pressure Indicator

64-72 General Information & Reference

Selection and Use of a Pressure Gauge [64], Pressure Gauge Operating Principle [65], How the Diaphragm Gauge Works [65], Marsh Chemical Compatibility Table [66], Recuracy Table [67], Pressure Units Cross Reference Chart [68], Part Number Prefix Guide [69], Part Number Suffix Guide [69], Abbreviations and Terms Used [69], Marshalltown Crossover Guide [69], Terms & Conditions [70], Distributor Return Policy [71], Product Classes and Options [71], Product Warnings, Claims, Recommendations and Notices [72].



Ouick Selector



Quick Selector







Quick Selector

PAGE 29	PAGE 31	PAGE 32	PAGE 33-36	PAGE 37
CAUGE SERIES: Test gauge	GAUGE SERIES: MASTER TEST GAUGE	GAUGE SERIES: INSPECTOR'S TEST GAUGE	GAUGE SERIES: Process gauge	GAUGE SERIES: DIAPHRAGM GAUGE
ACCURACY ASME: Grade 2A = ±0.50% full scale	ACCURACY ASME: Grade 3A = ±0.25% full scale	ACCURACY ASME: Grade 2A = ±0.50% full scale	ACCURACY ASME: Grade 2A = ±0.50% full scale	ACCURACY ASME: Grade A = $\pm 2/1/2$ ($\pm 1\%$ of range across middle half of scale) and Grade B = $\pm 3/1/3$ ($\pm 2\%$ of range for ranges below 30" H ₂ 0)
CASE SIZE: 4½" diameter	CASE SIZE: 6" diameter	CASE SIZE: 3" diameter	CASE SIZE: 4½" and 6" diameter	CASE SIZE: 2½", 3½", & 4½" diameter
CASE MATERIAL: Steel, black painted	CASE MATERIAL: 304 Stainless steel	CASE MATERIAL: Brass, nickel plated	CASE MATERIAL: Safecase polypropylene (turret style only) & aluminum	CASE MATERIAL: Steel, black painted
CASE STYLES: Lower Mount, Flush Mount (Front Flange with U-clamp & hinged ring)	CASE STYLES: Lower Mount	CASE STYLES: Lower Mount	CASE STYLES: Turret, Back Flange case, Front Flange Mount, Lower or Lower Back Mount	CASE STYLES: Lower Mount, Center Back, U-Clamp & Front Flange Mount
TUBE & SOCHET: Copper Alloy or 316 Stainless steel	TUBE & SOCHET: Copper Alloy	TUBE & SOCHET: Copper Alloy	TUBE & SOCHET: Copper Alloy or 316 Stainless steel	TUBE & SOCHET: Phosphor bronze diaphragm soft- soldered to brass socket
MOVEMENT: Stainless steel	MOVEMENT: Stainless steel	MOVEMENT: Brass	MOVEMENT: Stainless steel	MOVEMENT: Brass sector and pinion
CONNECTIONS: ¼ or ½ NPT	CONNECTIONS: % or % NPT	CONNECTIONS: % NPT	CONNECTIONS: ¼ or ½ NPT	CONNECTIONS: % or % NPT and special connections
RANGES: O to 30" Hg vacuum; compound ranges 30" Hg vacuum to 300 psi; 15-10,000 psi	RANGES: O to 30" Hg vacuum; compound ranges 30" Hg vacuum to 300 psi; 15-10,000 psi	RANGES: O to 30" Hg vacuum; 15 to 1,000 psi	RANGES: O to 30" Hg vacuum; compound 30" Hg vacuum to 300 psi; 15 to 20,000 psi	RANGES: Dual scale with kPa; 0 to 200" $\rm H_2O$ vacuum; 0 to 300" $\rm H_2O$, 0 to 10 psi, 0 to 160 oz/in². Triple scale 0-58 oz/in², inches $\rm H_2O$ & kPa
STANDARD DIAL: Single scale psi	STANDARD DIAL: Single scale psi	STANDARD DIAL: Dual scale psi and kPa	STANDARD DIAL: Single scale psi	STANDARD DIAL: Dual scale in. H ₂ O & kPa, psi & kPa, or Triple scale oz/in² in. H ₂ O, & kPa
DIAL COLOR: Black markings on white with mirrored dial to avoid parallax	DIAL COLOR: Black markings on white with mirrored dial to avoid parallax	DIAL COLOR: Black markings on white	DIAL COLOR: Black markings on white	DIAL COLOR: Black markings on white
POINTER: Aluminum, black painted, micro- adjustable, knife-edge	POINTER: Aluminum, black painted, knife-edge	POINTER: Aluminum, black painted, knife-edge	POINTER: Aluminum, black painted, micro-adjustable	POINTER: Aluminum, black painted
WINDOW: Glass	WINDOW: Glass	WINDOW: Beveled glass	WINDOW: Acrylic	WINDOW: 2½" & 3½": Acrylic twist-in Clearlok 4½": Flat acrylic with steel friction ring
FILL MEDIUM: N/A	FILL MEDIUM: N/A	FILL MEDIUM: N/A	FILL MEDIUM: Dry, glycerine, or silicone	FILL MEDIUM: N/A
VENT: Blowout plug	VENT: Blowout plug	VENT: N/A	VENT: Internal compensating diaphragm	VENT: N/A

Quick Selector



PAGE 39	PAGE 40	PAGE 48	PAGE 54
GAUGE SERIES: GAS PRESSURE TEST SET VACUUM TEST SET	GAUGE SERIES: GAS TEST GAUGES	GAUGE SERIES: PAPER MACHINE GAUGE	GAUGE SERIES: BIMETAL THERMOMETERS
RCCURRCY ASME: Grade $A=\pm 2/1/2$ (\pm 1% of range across middle half of scale) and Grade $B=\pm 3/1/3\%$ for ranges (below 30" H_20)	ACCURACY ASME: Grade B ±3/2/3% (±2% of range across middle half of scale)	ACCURACY ASME: Grade A = ±2/1/2 (±1% of range across middle half of scale)	ACCURACY ASME: ±1% of span
CASE SIZE: 2½"	CRSE SIZE: 2" Diameter	CASE SIZE: 3½" diameter	CASE SIZE: 2", 3" & 5", standard stem lengths of 2½" to 24"
CASE MATERIAL: Provided in grey polyethylene case with 3 ft. of rubber tubing	CASE MATERIAL: Steel, black painted	CASE MATERIAL: Steel, chrome plated	CASE MATERIAL: 304 Stainless steel
	CASE STYLES: Mounting-Reducing Bell or Hex Style Housing Material-Reducing Bell: Iron, Black Painted Hex Body: Steel, Zinc Dichromate Plated	CASE STYLES: Lower Back Mount; Hinged ring case & moisture-proof with weep hole	CASE STYLES: Hermetically sealed; Center Back or Adjustable
TUBE & SOCKET: Phosphor bronze diaphragm soft-sol- dered to brass socket	TUBE & SOCHET: Copper Alloy	TUBE & SOCHET: Copper Alloy	TUBE & SOCHET: 304 Stainless steel stems
MOVEMENT: Brass sector and pinion	MOVEMENT: Brass	MOVEMENT: Stainless steel	MOVEMENT: Bimetal sensing element with external reset feature
	CONNECTIONS: % NPTF	CONNECTIONS: % NPT	CONNECTIONS: ¼ NPT (2" case only); ½ NPT (3" & 5" cases)
RANGES: 0 to 8.75 oz/in² 0 to 20 oz/in² 0 to 58 oz/in²	RANGES: Bell Type	RANGES: 30 to 1,000 psi	RANGES: 11 dual scale ranges from -50° F through 1000°F (-50° C through 550° C)
STANDARD DIAL: Triple scale oz/in², in. H ₂ O, & kPa	STANDARD DIAL: Single Scale psi	STANDARD DIAL: Single scale psi	STANDARD DIAL: Dual scale in degrees Celsius & Fahrenheit
DIAL COLOR: Black markings on white	DIAL COLOR: Black markings on white	DIAL COLOR: Black markings on white	DIAL COLOR: Black markings on white
POINTER: Aluminum, black painted	POINTER: Aluminum, black painted	POINTER: Aluminum, black painted with recali- brator	POINTER: Aluminum, black painted
WINDOW: Acrylic, twist-in Clearlok	WINDOW: Polycarbonate	WINDOW: Glass lens, chrome plated brass ring with weather-tight seal	WINDOW: Glass



SELECTION AND USE OF A PRESSURE GAUGE

When selecting a pressure gauge, it is important to consider the following factors to insure safety and accuracy:

- Pressure range
- 2. Temperature range
- 3. Conditions affecting wear of the system
- 4. Case venting
- 5. Pressure fluid composition
- 6. Pressure fluid temperature
- 7. Ambient conditions
- 8. Method of mounting
- 9. Required accuracy

PRESSURE RANGE: A range of 2 times the operating pressure is recommended for safety and extended gauge life. The operating pressure should be limited to the middle 75% of range.

TEMPERATURE RANGE: Ambient temperature for General Service ("J") is -40° to 160°F. Ambient temperature for Severe Service ("J" & "X"), for Dry Gauges is -40° to 160°F and for Liquid Filled is 0° to 140°F.

SHOCK, VIBRATION, PULSATION, OR CORROSIVE ATMOSPHERE CONDITIONS: Liquid Filled Gauges have a fill material to lubricate the movement and reduce friction and wear. When used with a restrictor these gauges absorb vibration and dampen pressure shock and spikes. Liquid filling also prevents moisture or a corrosive atmosphere from affecting the gauge internals.

CASE VENTING: Process (Series "P") and Elite (Series "W") have a internal diaphragm which compensates for atmospheric changes that could affect the calibration of the filled gauge. Severe Service (Series "J" & "X") and 100mm (Series "HW") liquid filled gauges have an elastomeric vent fill plug tip which can be easily cut to permit case venting.

PRESSURE FLUID COMPOSITION: Since the sensing element of a pressure gauge may be exposed directly to the measured medium, consider the characteristics of this medium. It may be corrosive, it may solidify at various temperatures, or it may contain solids that will leave deposits inside the sensing element. For pressure fluids that will not solidify under normal conditions or leave deposits, a Bourdon Tube Gauge is acceptable Diaphragm Chemical Seals should be considered when gauge wetted parts are not compatible with the measured media. A chemical compatibility chart follows this section to aid in the selection of the proper sensing element or diaphragm seal material.

PRESSURE FLUID TEMPERATURE: Steam and other hot media may raise the temperature of the gauge components above safe working limits of the sealed joints. In these cases it is recommended that a syphon, cooling tower or chemical seal be used in conjunction with the pressure gauge Diaphragm Seals and remote capillary can also be considered for use with gauges or transducers which are subjected to very low or high ambient temperature.

AMBIENT CONDITIONS: The normal ambient temperature range for Marsh Instruments gauges is -40° to 160°F (-40° to +71°C) for Dry Gauges, -4° to 140°F (-20° to 60°C) for Glycerine filled gauges, and -40° to 140°F (-40° to 60°C) for Silicone filled gauges. The error caused by temperature changes is ±0.3% per 18°F rise or fall, respectively. The reference temperature is 70°F (20°C). The correction is for the temperature of the gauge, and not the temperature of the measured medium. Remote gauge mounting using a diaphragm seal and capillary line is one alternative for applications involving extreme ambient temperature.

Moisture and weather effects must also be considered. Liquid Filled Gauges prevent condensation build up. For outdoor use, stainless steel, brass, or plastic cased gauges are recommended.

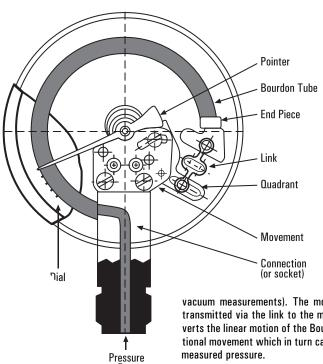
1-800-727-5646 SALES 1-304-387-4417 SALES FAX







PRESSURE GAUGE OPERATING PRINCIPLE



Bourdon tube pressure gauges are widely used in all branches of industry. The construction is simple yet rugged, and operation does not require any additional power source. The Bourdon tube element is directly exposed to the medium being measured and is normal made of copper alloy (brass) or stainless steel as the application

The Bourdon tube measuring element is made of a

thin walled tube that is either bent into a semicircle (C-Shape tube) or spirally wound (coiled safety tube). When pressure is applied to the measuring system through the pressure port, the pressure causes the Bourdon tube to straighten itself, thus causing the end piece to move upward (or downward for

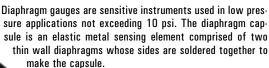
vacuum measurements). The movement of the end piece is transmitted via the link to the movement. The movement converts the linear motion of the Bourdon tube end piece to a rotational movement which in turn causes the pointer to indicate the measured pressure.

Bourdon tube pressure gauges are designed for the measurement of pressure and vacuum and are generally suitable for all clean and non-clogging liquid and gaseous media.

Various types of Bourdon tubes are used. C-shape Bourdon tubes are typically used for ranges to 1,000 psi. Higher ranges use coiled Bourdon tubes for safety.

Bourdon tube pressure gauges are available to measure full vacuums, compound and pressure ranges from 0-10 psi to 0.20,000 psi with an accuracy from $\pm 0.25\%$ to $\pm 3/2/3\%$ of span (ASME Grade 3A to Grade B).

HOW THE DIAPHRAGM GAUGE WORKS



Whenever air or gas enters the intake port (gauge connection), it travels into the diaphragm capsule. As vacuum or pressure is applied to the

diaphragm capsule, the walls of the capsule expand and contract in response to the change in pressure. This change is then transferred to a rotating rod and arm that rest on the outside of the capsule. The rotating rod is connected to a geared movement through a linkage system. Connected to a shaft, this system then drives the pointer over a dial marked in appropriate pressure or vacuum units.





CHEMICAL COMPATIBILITY TABLE

The media being measured must be compatible with the wetted parts of the pressure instrument. To use the chart below, locate the media whose pressure is to be measured and select a suitable material from those available. This is a simplified chart and assumes the media temperature is 200°F except for media with a "*" which must be below 100°F, Throttling devices and/or a liquid-filled instrument are recommended in applications with pulsation or vibration. These recommendations are only a guide, as service life is dependent on temperature, concentrations, catalysts that may be added, or other conditions beyond our control. Consult factory for specific applications and for any services not listed.

and for any services not listed.														
	Pressure Instrument Material			ıt		I	Pres nstru Mat		t		l	Pres nstru Mat		t
Media Application	Brass or Bronze	316 SS	Monel	Diaphragm Seals**	Media Application	Brass or Bronze	316 SS	Monel	Diaphragm Seals**	Media Application	Brass or Bronze	316 SS	Monel	Diaphragm Seals**
Acetone*2	•	•	•		Ethyl Oxide >99%	•	•	•		Palmitic Acid > 99%*2		•		
Acetic Acid < 40%		•			Ferric Chloride < 40%				•	Paraffin	•			<u></u>
Acetic Anhydride				•	Ferric Sulfate < 10%		•			Phosphoric Acid < 80%*2		•		
Acetylene (Dry)		•			Ferrous Chloride < 30%				•	Photographic Solutions		•		
Acrolein 100%				•	Ferrous Sulfate < 50%				•	Pickling Solutions		•		
Air	•	•	•		Flurine Gas (Dry)		•	•		Picric Acid 10%		•		
Alcohol, Ethyl	•	•	•		Formaldehyde $<$ 95%		•	•		Propane (Dry)		•	•	ĺ
Aluminum Chloride.10%				•	Formic Acid*2				•	Potassium Chloride	Cor	ısult	Fact	ory
Aluminum Sulfate 10-50%		•			Freons		•			Potassium Cyanide		•		
Ammonia Gas		•			Furfural < 10%				•	Potassium Permanganate		•		
Ammonium Chloride < 40%				•	Gallic Acid		•			Sea Water (Flowing)			•	
Ammonium Nitrate < 50%		•			Gas (for lighting)	•				Silver Nitrate < 70%				•
Ammonium Sulfate < 60%				•	Gasoline		•			Sodium Bicarbonate < 20%		•	•	
Aniline > 99%		•			Glucose			•		Sodium Bisulfate < 30%				•
Argon	•	•	•		Glycerine > 99%	•	•	•		Sodium Carbonate < 40%	Cor	ısult	Fact	ory
Beer		•			Hydrobromic Acid				•	Sodium Chromate < 60%	•	•	•	
Benzidine > 99%				•	Hydrochloric Acid				•	Sodium Cyanide	Cor	ısult	Fact	ory
Benzene < 50%		•	•		Hydrofluoric Acid				•	Sodium Hydroxide		•	•	
Benzoic Acid < 70%		•			Hydroflusilic Acid				•	Sodium Hypochlorite < 25%				•
Benzol	•				Hydrogen 2	•	•			Sodium Phosphate, Tri < 60%		•	•	
Bordeaus Mixture	•				Hydrogen Peroxide < 50%		•			Sodium Silicate < 50%		•	•	
Boric Acid < 25%		•			Kerosene	•	•	•		Sodium Sulfide < 50%	Cor	sult	Fact	ory
Bromine (Dry)				•	Lacquers	•				Stannous Chloride < 10%		•		
Butane	•	•	•		Lactic Acid < 70%*2		•			Steam (Use siphon)	•	•	•	
Butanol	•				Lysol		•			Stearic Acid		•	•	
Butyric Acid < 25%		•			Magnesium Chloride < 40%				•	Sulfur Dioxide (Dry) > 99%				•
Calcium Chloride < 80%	İ			•	Magnesium Sulfate		•			Sulfur Trioxide (Dry) > 99%				•
Calcium Hydroxide < 50%				•	Mercuric Chloride < 60%		•			Sulfurous Acid				•
Carbon Dioxide	•	•	•		Mercury > 99%				•	Tannic Acid < 80%	•	•	•	
Carbon Monoxide > 99%	•	•	•		Methyl Chloride	Cor	sult	Fact	ory	Tanning Liquors	Cor	ısult	Fact	ory
Chlorine (Dry)	İ			•	Methyl Salicylate	Cor	sult	Fact	ory	Tartaric Acid < 50%		•	•	
Chlorine (Moist)*2				•	Milk		•			Tin Chloride (ous) < 10%		•		
Chloroform (Dry)		•	•		Naphtha > 99%	•	•	•		Toluene >99%	•	•	•	
Chromic Acid				•	Naphthalene > 99%		•			Turpentine > 98%	•	•	•	
Citric Acid 10-50%		•			Nickel Chloride > 99%				•	Vegetable Oils		•		
Corn Oil		•			Nitric Acid < 95%*2		•			Vinegar		•		
Cottonseed Oil		•			Nitrogen	•	•	•		Water	•	• •		
Creosote (Crude)		•			Nitrous Oxide	Cor	sult	Fact	ory	Whiskey		•		
Crude Oil (Sour) (Use NACE)		•	•		Oleic Acid	•				Zinc Chloride < 35%*2				•
Crude Oil (Sweet)		•	•		Oxalic Acid*2				•	Zinc Sulphate < 40%				•
Ethyl Acetate	1.	•	•		Oxygen (Gas)1	•	•	•		·	+			

- 1. Bronze and 316 Stainless Steel are acceptable for oxygen service, provided the instrument has been-cleaned for service and is free from oil.
- 2. Over 1000 psi entire system must be 316 Stainless Steel.

^{**}Any standard bourdon tube or material may be used in conjunction with a diaphragm seal the gauge selection should be taken into consideration the corrosive environment in which it is to operate.



^{*}Media temperature must be below 100°F



									Ref	erenc
ACCURACY TABLE										
GAUGE PRODUCT	PAGE #	ACCURACY	1½"(40MM)	2 (50MM)	2½""	63MM	3½"	100MM	4½"	6" (160M
GENERAL SERVICE										
GG Gauges	9	В	•	•						
General Service Gauges	10	В	•	•	•		•		•	
SEVERE SERVICE										
40/50mm Severe Service	14	В	•	•						
63mm Severe Service	15	В				•				
100mm Severe Service	17	A						•		
63mm Brass	19	А				•				
100mm Brass	19	1A						•		
PRECISION SERVICE										
Elite Stainless Steel	24	1A						•		
100mm Stainless Steel	20	1A						•		
Quality Series 100mm	21	1A						•		
"HW" Stainless Steel	23	1A						•		•
Quality	25	А					•		•	•
Test	27	2A							•	•
Master Test	29	3A								•
Inspector's Test	30	2A					3.0			
PROCESS										
Process	31	2A							•	•
DIAPHRAGM GAUGE										
Low Pressure	35	A			•		•		•	
		Α								
HVAC/R										
Contractor's HVAC	43	A							•	
Heating (Ft. H ₂ 0)	44	A & B					•		•	
Refrigeration Ammonia	41	В				•	•			
Refrigeration	42	В			•		•			
Serviceman	39	В			•					
Manifold	40	В			•					
SPECIAL APPLICATION										
Water Test	45	В			•					
										_

ASME B40.1 GRA	\DE	ACCURACY
3A	±0.25%	Full Scale
2A	±0.50%	Full Scale
1 A	± 1.0%	Full Scale
Α	± 2/1/2%	±1% over middle half of scale
В	± 3/2/3%	±2% over middle half of scale

67

46

47

Α

1 A

Paper Machine

X-mas Tree Gauge



ונ	, 6						M									
To use this chart.	145.04	0.14504	0.000145	14.504	0.0145	0.1934	0.01934	0.4912	14.22	0.0625	0.01421	0.001421	0.0361	14.7	1	psi
	9.869	0.00987	0.00001	0.987	0.000987	0.01316	0.001316	0.03342	0.968	0.00425	0.000967	0.000097	0.00246	_	0.0681	atms.
	4019	401.9	0.00402	401.9	0.4012	5.358	0.536	13.61	394.1	1.732	0.3937	0.0394	1	407.2	27.71	"Н20
	102,074	102.07	0.102	10,210	10.21	136.1	13.61	345.7	100,010	43.986	10	1	25.4	10,343	703.8	mmH20
	10,207	10.207	0.0102	1021	1.021	13.61	1.361	34.57	1,001	4.40	_	0.1	2.54	1,034.3	70.38	cmH20
	2321	2.321	0.00232	232.1	0.2321	3.10	0.310	7.858	227.6	_	0.227	0.0227	0.5775	235.1	16	oz./in²
	10.22.036	0.0102	0.00001	1.02	0.00102	0.0136	0.00136	0.0345	_	0.0044	0.001	0.001	0.00254	1.033	0.0704	Kg/cm²
	295.3	0.295	0.000295	29.53	0.0295	0.394	0.0394	_	28.96	0.1273	0.0289	0.00289	0.0795	29.92	2.036	вн
	7500	7.05	0.0075	750	0.75	10	_	25.4	735.6	3.232	0.735	0.0735	1.866	760	51.715	mmHg (Torr)
	750	0.75	0.00075	75	0.075	_	0.1	2.54	73.56	0.323	0.0735	0.00735	0.187	76	5.17	cm Hg
	10,000	10	0.01	1000	1	13.33	1.333	33.86	980.7	4.31	0.98	0.098	2.488	1013	68.95	mbar
	10	0.01	0.00001	_	0.001	0.01333	0.001333	0.0339	0.981	0.00431	0.00098	0.000098	0.00249	1.013	0.0689	bar
	1,000,000	1,000	1	100,000	100	1333	133.3	3386	98,067	431	98	9.8	248.8	101,325	6895	Pa (N/m²)
	1,000	1	0.001	100	0.1	1.333	0.1333	3.386	98.07	0.431	0.098	0.0098	0.249	101.3	6.895	kPa

To use this chart:
1. Find the column with the units you want to convert from
2. Move down that column until you find the "1"
3. Staying in the same row, move horizontally to the column with the units you are converting to

4. Multiply the number in that box by the amount you are changing from to get the converted value

0.1

0.00133

0.0001

0.00339

0.0981

0.00043

0.000133

0.000001

0.001

0.0069

MPa

0.00025

0.1013

0.00001

0.0001

PRESSURE UNITS CROSS REFERENCE CHART



PART NUMBER PREFIX GUIDE Marsh Instrument part numbers begin with a letter prefix which helps identify the product PREFIX PRODUCT TYPE SEE PAGES D **Test Gauges** 29 D Inspector's Test Gauges 32 G Diaphragm Gauges 37 G Water Test Gauges 47 Н Quality Gauges 27 100mm Stainless Steel (L.F.) 22 Н HW 100mm Welded Socket 23 J **General Service Gauges** 12 J 63mm Severe Service Gauges (L.F.) 17 **Bimetal Thermometers** 54 L P Process Gauges 33 W 100mm Elite Gauges (L.F.) 26 HVAC/R (Heating System, Contractor's, Refrigeration Ammonia, Manifold) W 40-46 W 48 Paper Machine 100mm Severe Service Gauges (L.F.) χ 19 Υ Tridicators, Industrial Thermometers 59, 57 40mm & 50mm Severe Service M 16 GG Marshalltown Value Series 9

PART NUMBER SUFFIX GUIDE

Marsh Instruments part numbers end with a letter suffix to denote a special feature or options.

SUFFIX	OPTION	DESCRIPTION
-551111	or How	Friction-Black (FB)
		Press-Black (PB)
Α	Ring Options	Press-Chrome (PC)
		Friction Chrome (FC)
		ASME Grade 2A 0.5% (H%F);
В	Accuracy	ASME Grade 1A, 1.0% (1%F);
	,	ASME Grade A 2-1-2% (1%H)
С	two piece stem on severe service	63mm Severe Service C
D	Oxygen Cleaned	
E	Single Scale psi only Dial	
		Safety Glass (SG)
F	Window Options	Acrylic (AY)
Г	willdow options	Instrument Glass (GS)
		Polycarbonate (PC)
G	Weatherproof case	
Н	Restrictors	
1	Fill Options	Silicone (SL)
'	Till Options	Glycerine (GL)
		Phenolic (PH); Brass (BR)
J	Case Options	Chrome (CR); Stainless Steel (SS)
		Polypropylene Turret (TR)
		L1 -Bar Only
1	Metric Dial	L2-kg/cm ² Only
L	Wettic Diai	L3-kPa Only
		L4-MPa only
М	Custom Name on Dial or Service	
	Printing	
P	Liquid Filled product	
R	Front Flange	
		W1 -psi & Bar
w	Dual Scale	W2-psi & kg/cm²
"	Dadi Godio	W3-psi & kPa
		W4-psi & MPa
Z	Pointers	Adjustable Pointers (AD)
_		Max. Hand Assembly (MX)
NO	ΓΕ: Not all options are available on all p	roducts, please consult factory

ABBRE	VIATIONS AND TERMS USED						
p or psi	Pounds per square inch						
kPa	kilopascals						
Case	The case style						
oz/in²	Ounces per square inch						
H ₂ 0	Inches of water						
ft. H ₂ 0	Feet of water						
Hg	Inches of mercury						
VAC	Range is in vacuum						
are desi	NOTE: Compound Ranges, where the gauge measures both vacuum and pressure are designated as: 30 " Hg VAC to $100p =$ measures from 30 inches of mercury vacuum to $100psi$ pressure.						
Р	plain case (no flange or clamps)						
F	front flange case (with U-clamp)						
R	3 holed front flange (no clamp)						
G	back flange case						
Н	hinged ring case (front flange case with U-clamp and removable cover)						
UC	U-clamp case						
CONNECTION: The process connection ½", ½", ½" – NPT diameter of connection (National Pipe Thread Standard)							
LM	lower mount						
LBM	lower back mount						
СВ	center back mount						

REGISTERED TRADEMARKS: Viton°, Teflon°, & Delrin° are registered trademarks

of the E.I. Dupont family of companies.

MARSH ———



MARSH BELLOFRAM TERMS & CONDITIONS

I GENERAL

- A. Customer purchase orders are binding only after written acceptance by Marsh Bellofram. Verbal orders shall not be accepted as binding until confirmed in writing by Marsh Bellofram.
- B. Prices are effective from date of publication and are subject to change without notice.
- C. Marsh Bellofram reserves the right, without prior notice to:
 - 1. Change and/or revoke any price.
 - 2. Change and /or revoke any provisions contained herein.
 - 3. Discontinue shipments to any customers.
 - 4. Resolve any inconsistencies, conflicts or ambiguities.
- D. Special production runs or product orders are subject to Marsh Bellofram requirements such as, but not limited to, minimum quantities and extended delivery times. On special production run products Marsh Bellofram reserves the right to over ship or under ship the purchase order quantity by up to 5% and invoice accordingly. Special orders are subject to cancellation charges.
- E. Minimum billing: \$60 net per order.

II. PAYMENT TERMS

- A. For customer with established credit terms: Net 30 days from shipment date.
- B. If credit is not established, payment plus estimated (By Marsh Bellofram) freight charges shall accompany order or arrangements shall be made for collect on delivery (C.O.D.)
- C. Marsh Bellofram reserves the right to revoke any credit extended to a customer if the customer fails to pay for any shipments when due. If in Marsh Bellofram's opinion there is a material adverse chance in customer's financial condition, Marsh Bellofram shall have the right to suspend further shipments until receipt of adequate assurance of customer's ability to pay therefor.
- D. All shipments are F.O.B. Plant of Manufacture.
- E. The shipment is deemed accepted in good condition by the common carrier and title and all risk of loss or damage is transferred to customer upon that acceptance by the carrier. The customer is responsible for inspection the merchandise upon receipt. The customer shall insist that visible damage be noted on its copy of the freight bill. If the product has been lost or damaged in transit, the customer must file the claim with the carrier, as Marsh Bellofram bears no responsibility for any such loss or damage.
- F. All freight, handling and insurance charges shall be invoiced to the customer or shipped freight collect.
- G. All shipments are made by carriers of Marsh Bellofram's choice. Any special arrangements requested by customer shall be at customer's additional expense.
- H. Any quantity shortages, incorrect items, or billing errors shall be reported in writing to Marsh Bellofram within 15 days of delivery. Sales order and invoice numbers are to be furnished on all claims.
- Marsh Bellofram reserves the right to make delivery in installments. All such installments shall be separately invoiced and paid for when due, without regard to subsequent deliveries.
 Delay in delivery of any installment shall not relieve customer of his obligation to accept remaining deliveries.
- J. Marsh Bellofram shall not be liable for failure to deliver or delay in delivery occasioned by causes beyond Marsh Bellofram's control, including without limitation, lockouts, fires, embargoes, war or other breakouts of hostilities, act of inability to obtain shipping space, machinery breakdowns, delays of suppliers, and domestic or foreign governmental acts or regulations. In the event of any delay in delivery due to such causes, unless otherwise agreed, time of delivery shall be deemed extended for
 a period of sixty (60) days. Customer shall extend the letter of credit if payment is to be made by letter of credit. If delivery is not made within such extended sixty
 (60) day period, contract shall be deemed cancelled without liability to either party.

III. CANCELED ORDERS

ORDER CANCELLATIONS CAN ONLY BE ACCEPTED BY WRITTEN REQUEST via FAX or MAIL.

All order cancellations result in a cancellation fee of at least 25% of the appropriate invoice of the finished item. Additional cancellation fees are:

- 1. Catalog Stock Items
 - If cancelled less than 1 week before ship date, 25% cancellation fee.
- 2. Catalog Non-Stock Items
 - If cancelled less than 30 days before ship date, full price.
- 3. Customer Specials
 - If cancelled at any time, full price.

IV. LIMITED WARRANTY

- A. All Marsh Bellofram products are warranted against defects in workmanship materials under normal use for 1 year after date of purchase from Marsh Bellofram unless otherwise stated. (Proof of purchase is required). Any product which is determined by Marsh Bellofram to be defective in material or workmanship and returned to Marsh Bellofram, shipping costs prepaid, shall be, as the sole remedy, repaired or replaced at Marsh Bellofram's option.
- B. This warranty is expressly in lieu of all other warranties expressed or implied, including the warranties of merchantability and fitness for use and all other obligations or liabilities on the part of Marsh Bellofram, and Marsh Bellofram neither assumes nor authorizes any other person to assume for it, and other liability in connection with the sale hereunder. Marsh Bellofram disclaims any liability for product defects that are due to product misuse, improper product selection or misapplication.
- C. Marsh Bellofram shall not be liable for customer's costs, lost profits, good will or other special or consequential damages Marsh Bellofram's liability in all events is limited and shall not exceed, the value of merchandise involved.
- D. Remedies Any controversy or claim arising out of or relating to the contract, or the breach thereof, shall be settled by arbitration in Hancock County, State of West Virginia in accordance with the commercial arbitration Rule of the American Arbitration Association, and judgement on the award render by the arbitrator(s) may be entered in a court having jurisdiction thereof.

V. MODIFICATION OF TERMS

This contract constitutes the entire agreement between the parties, all private representations and understanding having been merged herein. It may not be modified or terminated except in writing signed by a duly authorized representative of Marsh Bellofram. This contract shall be governed by and construed according to the laws of the State of West Virginia.



DISTRIBUTOR RETURN POLICY FOR PRESSURE GAUGES & ACCESSORIES

I. RETURN GOODS AUTHORIZATION (RGA)

- A. Merchandise returned to Marsh Bellofram for any reason must have a Marsh Bellofram Returned Goods Authorization (RGA) number. Warranty returns also require proof of purchase (invoice number, date, and an RGA number).
- B. An RGA is valid for 45 days from issuance and merchandise must arrive at Marsh Bellofram within that validity period.
- C. All material must be shipped freight prepaid.
- D. The RGA number must be clearly visible on the outside of the package. A packing list must be included which clearly shows the RGA number, quantity, product description and reason for return.
- E. No returns will be accepted without an authorized RGA (Return Goods Authorization)

II. MARSH BELLOFRAM CANNOT BE HELD RESPONSIBLE FOR ANY MERCHANDISE RETURNED WITHOUT AN RGA NUMBER.

- A. An RGA number is issued in good faith based upon customer's representation of the merchandise quantity, condition, age and reason for return. All returned material is subject to inspection by Marsh Bellofram. If the material is found to be other than that originally represented, the shipment will be returned at the customer's expense.
- B. An RGA may be requested by mail, fax or by telephoning Marsh Bellofram at 304-387-1200.
 - 1. Warranty Returns (see Warranty Policy): Limited in-warranty merchandise must have an RGA number and be returned freight prepaid. The merchandise will be repaired or replaced under Marsh Bellofram's warranty terms, it will be returned freight prepaid to the customer.
 - 2. Incorrect Shipments: For short shipments or incorrectly supplied merchandise, discrepancies must be reported within 15 days of receipt. For short shipments, a debit memo should be issued to Marsh Bellofram. Marsh Bellofram will then issue a credit memo, ship the missing merchandise freight prepaid and issue an invoice. For incorrectly supplied merchandise, all returns require an RGA number and must be returned freight prepaid. A debit memo should be issued to Marsh Bellofram for the freight. If a replacement is required, Marsh Bellofram will ship freight prepaid and invoice for the new product plus freight.
 - 3. General Terms for Returns (Exchange or Credit): Material requested to be returned will be considered if the following conditions are met:
 - a. Merchandise is unused, current standard catalog stock of latest design, with both product and packaging in saleable condition.
 - b. Merchandise shall have been purchased directly from Marsh Bellofram in the last 12 months.
 - c. Merchandise shall not have been purchased on a "product promotion" or other special pricing.
 - 4. Marsh Bellofram reserves the right to reject any return request. If accepted, the return will be under the terms specified herein. The following products are not returnable:
 - a. Annual Merchandise Exchange Policy for Marsh Bellofram Distributors: Marsh Bellofram will normally accept one stock exchange in a 12 month period, for the purpose of increasing the flexibility of distributor's stock. This annual exchange is limited to distributors who are in good standing and whose accounts are current. The merchandise is subject to the product restrictions listed previously and limited to no more than 2% of the net invoiced sales from Marsh Bellofram to the distributor location during the previous 12 months. The value of the exchange will be determined by the current list price and current maximum published discount.

An offsetting order equal to the return is required.

- 1. The distributor shall issue a written request for an RGA number for the annual exchange showing quantity, product catalog number and description.
- 2. The exchange is subject to Marsh Bellofram approval and may be subject to an on-site inspection by Marsh Bellofram personnel. Please allow minimum 2 weeks for approval. Non-stock product or custom product is not returnable.
- 3. Upon approval of the exchange, Marsh Bellofram will inform the distributor of the net amount of the exchange for the scheduled date for return.

 The RGA number will be issued only upon receipt of a purchase order for an equal (net) value, calculated on current list price, current maximum published discount.
- 4. Upon receipt of RGA number, the distributor shall then package the authorized material and return freight prepaid to Marsh Bellofram, Newell, WV. The distributors bears liability for lost shipments or shipping damage.
- 5. All merchandise is subject to inspection upon receipt. Merchandise which is found to be damaged, modified, or in any other way ineligible for exchange, will be returned at the customer's expense and the value will be deducted from the exchange. A credit memo will then be issued for the net value of the exchange.
- 6. The replacement order will be shipped and invoiced against the new purchase order with freight at distributor's expense.
- b. Merchandise Returns for Credit: Merchandise returned for credit requires an RGA number, and is subject to a 25% restocking charge and must be returned freight prepaid. The amount of the credit will be determined as follows:
 - 1. Items returned within 90 days of purchase and with proof of purchase (copy of invoice) will be at invoiced price less applicable charges.
 - 2. All other will be calculated at current list price and current maximum published discount less 25% restocking fee.
 - 3. In addition to the standard restocking fee, gauges with accessories will be subject to a removal charge equal to the difference between the "installed" and "sold separately" prices.
 - 4. Solid fill thermometry products are non-returnable.
- c. Credit Memos:
 - 1. Where required, Marsh Bellofram will issue a credit memo for the returned or exchanged merchandise less any applicable restocking or removal charges.
 - 2. The credit memo will be issued only after receipt and inspection of merchandise.
- 3. Deduction from payments shall not be made until the Marsh Bellofram issued credit memo has been received.

PRODUCT CLASSES AND OPTIONS

- A. Stock items: Shipped in 7 days or less, with no minimum quantity. (Large quantities may require extended lead times.)
- B. Non-stock items: Consult factory for quantities and lead times.
- C. Custom options on stock items: Dials, rings, windows, restrictors, and cosmetic changes · 4 weeks.
- E. Customer special class: Special connections and materials consult factory for quantities and lead times.

MARSH — —



PRODUCT WARNINGS, CLAIMS, RECOMMENDATIONS AND NOTICES

WARNING: A failure resulting in injury or damage may be caused by pressure beyond top of scale, excessive vibration or pressure pulsation, excessive instrument temperature, corrosion of the pressure containing parts, or other misuse. For correct use and application of pressure gauges, refer to ASME standard B40.1 1998, entitled 'Gauges: Pressure Indicating Type: Elastic Element.' This document is available from The American Society of Mechanical Engineers, United Engineering Center, 345 East 47th Street, New York, NY 10007.

WARNING: LIQUID FILL: Glycerine or Silicone when combined with strong oxidizing agents, including but not limited to chlorine, nitric acid, and hydrogen peroxide, can result in a spontaneous chemical reaction, ignition, or explosion which can cause property damage and personal injury. If gauges are to be used in such service, do not use glycerine or silicone fill. Consult factory for proper fill medium.

IMPORTANT NOTICE: Our recommendations, if any, for the use of these products are believed to be reliable. The greatest care is exercised in the selection of our raw materials and in our manufacturing operations. However, since the use of this product is beyond the control of the manufacturer, no guarantee or warranty, express or implied, is made to such use or effects incidental to such use, handling or possession or the results to be obtained whether in accordance with the directions claimed so to be. The manufacturer expressly disclaims responsibility therefor. Furthermore, nothing contained herein shall be construed as a recommendation to use any product in conflict with existing laws and/or patents covering any material or use.

LIMITED WARRANTY:

- (1) All Marsh Instruments products are warranted against defects in workmanship or materials under normal use for one year after date of purchase from Marsh Instruments unless otherwise stated. (Proof of purchase is required). Any product which is determined by Marsh Instruments to be defective in material or workmanship and is returned to Marsh Instruments with shipping costs prepaid, shall be, as the sole remedy, repaired or replaced at Marsh Instruments' option.
 - (2) THIS WARRANTY IS EXPRESSLY IN LIEU OF ALL OTHER WARRANTIES EXPRESSED OR IMPLIED, INCLUDING THE WARRANTIES OF MERCHANTABILITY AND FITNESS FOR USE AND OF ALL OTHER OBLIGATIONS OR LIABILITIES ON THE PART OF MARSH INSTRUMENTS, AND MARSH INSTRUMENTS NEITHER ASSUMES NOR AUTHORIZES ANY OTHER PERSON TO ASSUME FOR IT ANY OTHER LIABILITY IN CONNECTION WITH THE SALE HEREUNDER. MARSH INSTRUMENTS DISCLAIMS ANY LIABILITY FOR PRODUCT DEFECTS THAT ARE DUE TO PRODUCT MISUSE, IMPROPER PRODUCT SELECTION OR MISAPPLICATION.
- (3) Marsh Instruments shall not be liable for customer's costs, lost profits, good will or other special or consequential damages incurred in any way. Marsh Instruments' liability in all events is limited to, and shall not exceed, the value of merchandise involved.

NOTE: ALL MARSH INSTRUMENT PRODUCTS ARE SUBJECT TO CONTINUOUS IMPROVEMENT. THEREFORE, MATERIAL AND SPECIFICATIONS ARE SUBJECT TO CHANGE WITHOUT NOTICE.

Distributed by:



Email: mountaincontrolsinc@gmail.com

Phone: 801-487-8795
Fax: 801-487-8798

Web: www.mountaincontrols.com